Bossy r Games

Please visit themeasuredmom.com to learn how to use this printable:

https://www.themeasuredmom.com/free-games-for-words-with-bossy-r/

Thank you for respecting our Terms of Use



The unauthorized reproduction or distribution of a copyrighted work is illegal. Criminal copyright infringement, including infringement without monetary gain, is investigated by the FBI and is punishable by fines and federal imprisonment.

- YOU MAY use this file for your own personal, non-commercial use.
- **YOU MAY** print as many copies as you'd like to use in your classroom, home, public library, or tutoring setting.
- YOU MAY download this file by visiting https://www.themeasuredmom.com.
- YOU MAY save this file on your computer.
- YOU MAY share the link to the web page where the printable can be found.
- YOU MAY NOT link directly to the pdf file. Instead, link to the web page where it can be downloaded.
- YOU MAY NOT alter this file or claim this file as your own.
- YOU MAY NOT sell or in any way profit from this file. It is also illegal to print this file and sell the printed copy.
- YOU MAY NOT use this or any other printable from The Measured Mom on Outschool.
- **YOU MAY NOT** e-mail this file OR store it on any location where others can download it (Amazon Inspire, Dropbox, Facebook groups and forums, etc.). If you would like to use this file for distance learning, please contact us directly for permission at https://www.themeasuredmom.com/contact/.

Clip art by Whimsy Workshop Teaching



©Anna Geiger - themeasuredmom.com





Find me here

Blog: https://www.themeasuredmom.com/ Membership: https://membership.themeasuredmom.com/ Podcast: https://www.themeasuredmom.com/triplerteachingpodcast/ Teaching Every Reader course: https://www.teachingeveryreader.com/ Teaching Every Writer course: https://www.teachingeverywriter.com/ Facebook: https://www.facebook.com/themeasuredmom/ Pinterest: https://www.facebook.com/themeasuredmom/ Instagram: https://www.instagram.com/themeasuredmom/ Contact: https://www.themeasuredmom.com/contact/

Printing trouble?

If the file is printing strangely (usually with extra black boxes), please download the free Adobe Reader to your computer. Open and print using that program. 99% of the time, this solves it!

You can get it here: <u>https://get.adobe.com/reader/</u>



You're invited to join The Measured Mom Plus!

- our membership site for Pre-K to 3rd grade educators -




- Save hours of time with our one-click printable library. You'll find hundreds of math and literacy resources for Pre-K through third grade.
- ✓ Get free no-print resources that are perfect for at-home use and distance learning.
- ✓ Recharge your teaching with on-demand video workshops and mini-courses that you can watch 24/7.
- ✓ Save 33% on all products from The Measured Mom Shop.

LEARN MORE

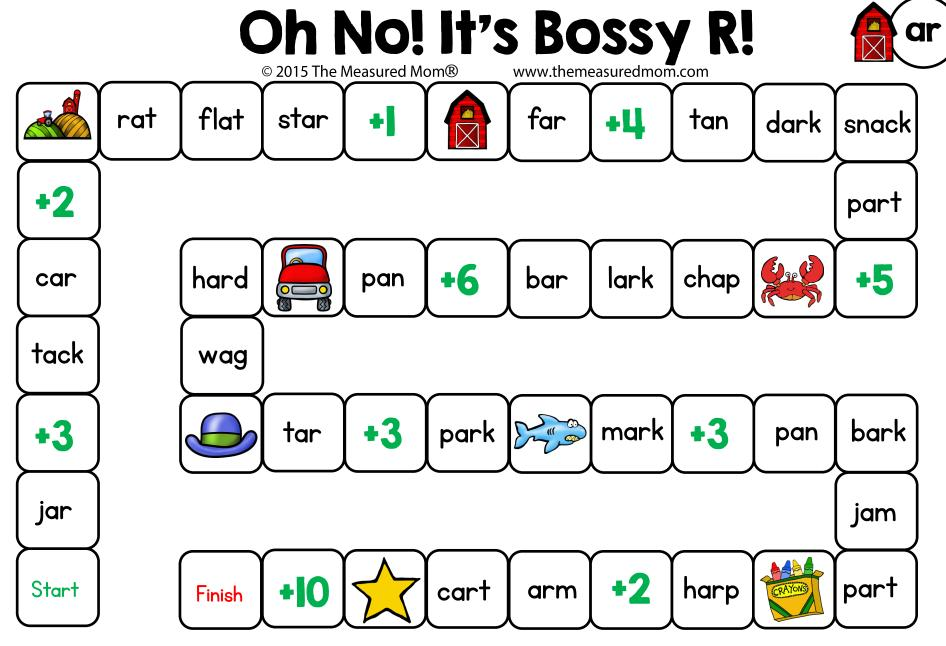


Picture Key

Most of the pictures are easy to figure out, but here are some that you might not be sure about.



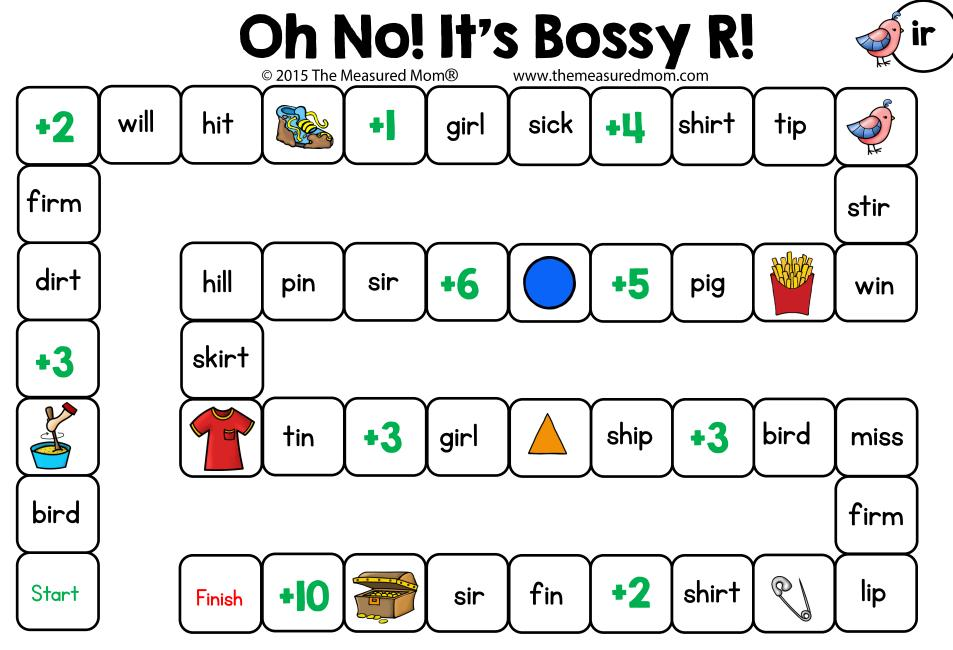
www.themeasuredmom.com



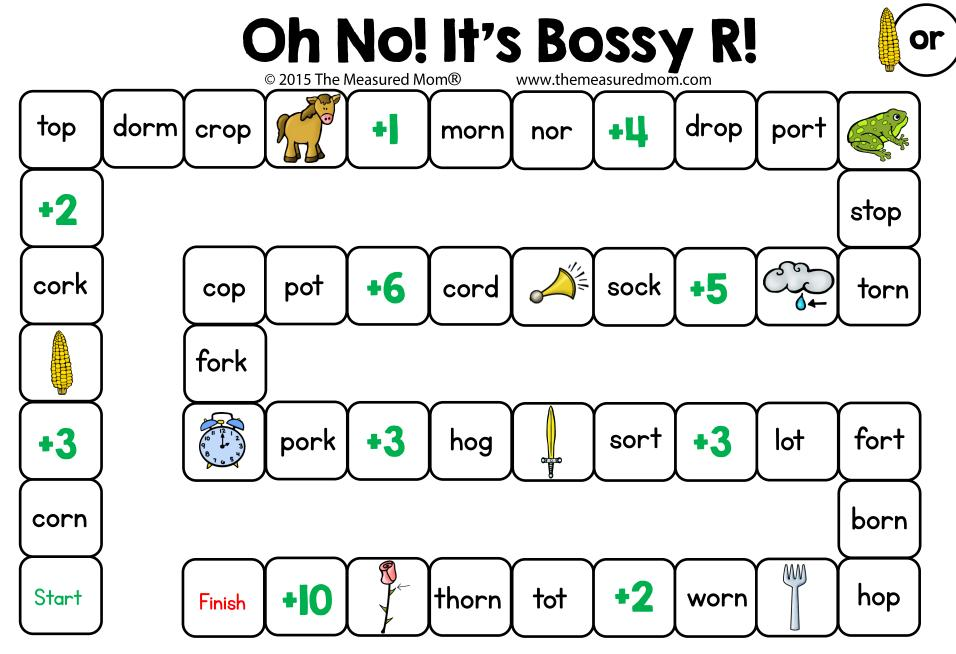
- 1. Start the game by giving everyone 10 counters.
- 2. Take turns rolling the die. Move ahead that number of spaces.
- 3. If you land on a word, read it. If it's a bossy r word, you lose a counter.
- 4. If you land on a picture, name it. Is it a bossy r word? If it is, you lose a counter.
- 5. If you land on a number, take that number of counters.
- 6. Play until everyone has reached FINISH. Whoever has the most counters, wins!



- 1. Start the game by giving everyone 10 counters.
- 2. Take turns rolling the die. Move ahead that number of spaces.
- 3. If you land on a word, read it. If it's a bossy r word, you lose a counter.
- 4. If you land on a picture, name it. Is it a bossy r word? If it is, you lose a counter.
- 5. If you land on a number, take that number of counters.
- 6. Play until everyone has reached FINISH. Whoever has the most counters, wins!



- 1. Start the game by giving everyone 10 counters.
- 2. Take turns rolling the die. Move ahead that number of spaces.
- 3. If you land on a word, read it. If it's a bossy r word, you lose a counter.
- 4. If you land on a picture, name it. Is it a bossy r word? If it is, you lose a counter.
- 5. If you land on a number, take that number of counters.
- 6. Play until everyone has reached FINISH. Whoever has the most counters, wins!



- 1. Start the game by giving everyone 10 counters.
- 2. Take turns rolling the die. Move ahead that number of spaces.
- 3. If you land on a word, read it. If it's a bossy r word, you lose a counter.
- 4. If you land on a picture, name it. Is it a bossy r word? If it is, you lose a counter.
- 5. If you land on a number, take that number of counters.
- 6. Play until everyone has reached FINISH. Whoever has the most counters, wins!



- 1. Start the game by giving everyone 10 counters.
- 2. Take turns rolling the die. Move ahead that number of spaces.
- 3. If you land on a word, read it. If it's a bossy r word, you lose a counter.
- 4. If you land on a picture, name it. Is it a bossy r word? If it is, you lose a counter.
- 5. If you land on a number, take that number of counters.
- 6. Play until everyone has reached FINISH. Whoever has the most counters, wins!