

You'll get 56 printable books featuring these phonics patterns:

*Since this is Part 3, the sets begin with Set 13.

Set 13 - Silent e words

- a-e (3 books)
- e-e
- i-e (2 books)
- o-e (2 books)
- u-e

Set 14 - R-influenced vowels

- er
- ar (3 books)
- ir (2 books)
- or (2 books)
- ur

Set 15 - Vowel digraphs & more

- ai (2 books)
- ay (2 books)
- eigh
- ee (3 books)
- ea (tea) (3 books)
- ea (bread)
- ie (shield)
- ie (pie)
- igh
- y (fly)

- oa (2 books)
- ow (snow)
- oo (moon) (2 books)
- oo (book)
- ue
- ew
- ui

Set 16 - Diphthongs

- oi
- oy
- ou
- ow (cow)
- aw
- au

Set 17 - Complex vowels

- old
- oll
- all
- ind
- w+a
- w+or
- a+l

The books also include these sight words alongside the phonetic words:

а	come	has	I	me	out	that	too
and	do	have	in	my	put	the	we
are	down	he	is	no	see	there	what
at	for	her	it	of	she	they	with
away	from	him	little	oh	so	this	would
be	go	how	look	on	some	to	you
							your

How to Assemble the Little Books

How to Print & Assemble the Little Books

To ensure that the pages print correctly, make sure you are opening and printing with Adobe Reader. You can get it for free here:

https://get.adobe.com/reader/

- I. Print the book(s) front to back on light cardstock. A complete book consists of two pages printed front to back.
- 2. Stack the pages as they came out of the printer. Then cut across the horizontal center using a paper cutter.
- 3. Fit the pages together to make a book, and fold. Make sure the page numbers are in the proper order.
- 4. Open the book back up, and staple twice on the fold with a long-arm stapler.









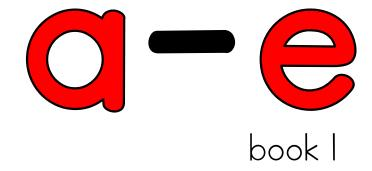
The pictured book is from Part 1: CVC Words.

Sample Full Color Little Book*

*You can also choose from little books with color pictures only as well as black and white books.

Words with the a-e pattern

<u>Sight</u>	Words:
me	i†
is	а
I	up
see	the
lo	ook



© Anna Geiger – themeasuredmom.com





Look! Sam is late.

I can read words
with the a-e
pattern.

I can read!
made
game
rake
cake
late
save









made

Help! Save me!

13

2





See the big cake. Yum!

q



save

Pat made a big mess.

3



I will rake it up.



8

How to Assemble the Side-Staple Books

How to Print & Assemble the Side-Staple Books

To ensure that the pages print correctly, make sure you are opening and printing with Adobe Reader. You can get it for free here:

https://get.adobe.com/reader/

PLEASE NOTE: This tutorial assumes that you are printing the books individually and assembling them by hand. If you are using a copier to do most of the work (and stapling), adjust the steps accordingly.

- Print the book(s) front to back on regular paper, OR print singlesided. Either way works.
- 2. Cut across the horizontal center of the page. You will now have the pages for two books.
- 3. Staple across the left side of each book to complete the two books.
- 4. Enjoy!



*This is what it will look like if you print front to back. Single-sided works too.







The pictured book is from Part 1: CVC Words.


Sample Full Color Side-Staple Book*

*You can also choose from side-staple books with color pictures only as well as black and white books.

Phonics Reader: Set 13

Words with the a-e pattern

© Anna Geiger - themeasuredmom.com




Sight Words: me, it, is, a, I, up, see, the, look

Phonics Reader: Set 13

Words with the a-e pattern

© Anna Geiger – themeasuredmom.com



Sight Words: me, it, is, a, I, up, see, the, look

I can read words with the a-e pattern.

I can read words with the a-e pattern.





Pat made a big mess.



Pat made a big mess.

gane

Ч

game





It is a fun game.



It is a fun game.



I will rake it up.



I will rake it up.

Q



See the big cake. Yum!



See the big cake. Yum!

q

Ю



Look! Sam is late.



Look! Sam is late.

SOVE

12

SQVE



Help! Save me!



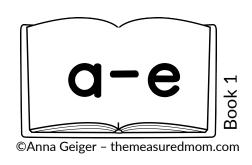
Help! Save me!

```
I can read!
made
game
rake
cake
late
save
```

I can read!
made
game
rake
cake
late
save

Sample "Book on a Page"

Book on a Page



Pam made a big mess.

It is a fun game.

I will rake it up.

See the big cake. Yum!

Look! Sam is late.

Help! Save me!

Color one check mark each time you read the page.







Sample Games

Roll & Read

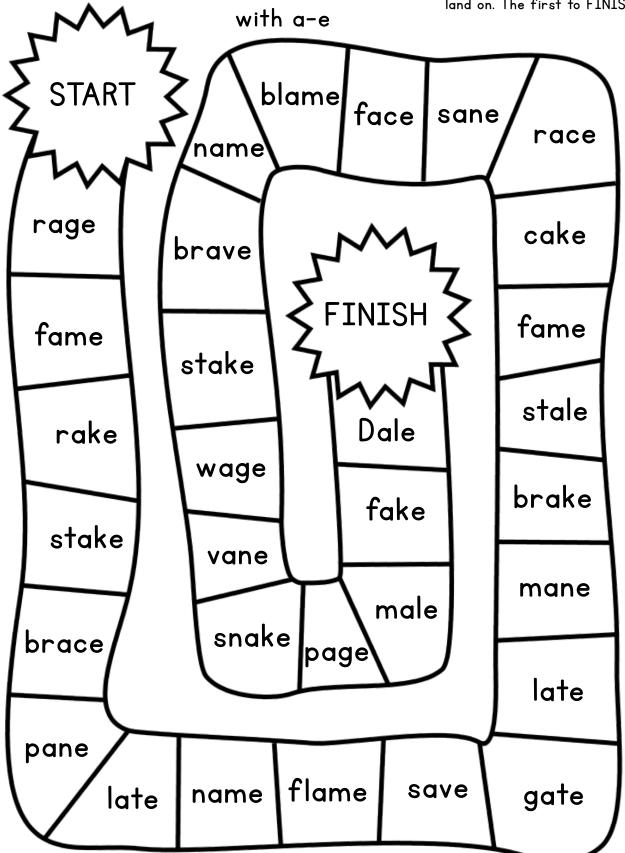
CVCE & CCVCE words with a-e

Roll a die. Then read the corresponding column as quickly and smoothly as you can. Color the circles to show how many times you've read each column. Try to play until you've read each column at least once.

				Allia Gel	50. 0.10	measure		7
• • • • • • • • • • • • • • • • • • •	face	bake	Dale	cane	lane	pase	gave	
	pane	grate	make	bage	rage	male	fake	
• •	brave	stake	name	wage	vane	page	snake	
•	stale	fame	cake	race	sane	face	blame	
•	name	flame	Save	gate	late	mane	brake	
•	rage	fame	rake	stake	brace	pane	late	

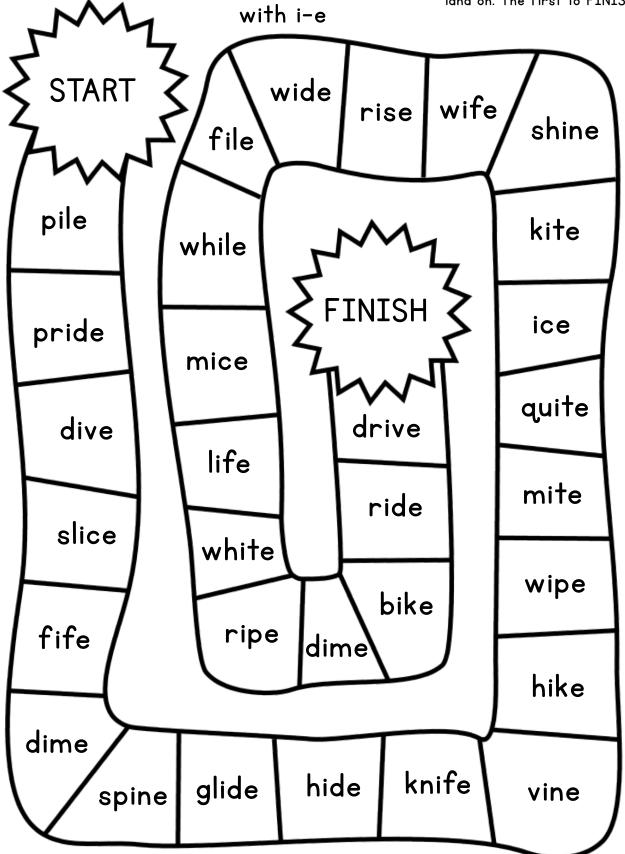
Follow the Path CVCE & CCVCE Words

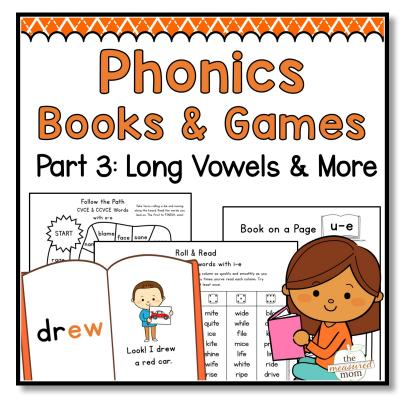
Take turns rolling a die and moving along the board. Read the words you land on. The first to FINISH, wins!



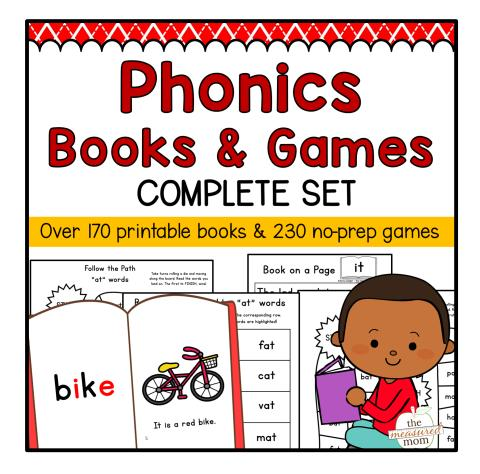
Follow the Path CVCE & CCVCE Words

Take turns rolling a die and moving along the board. Read the words you land on. The first to FINISH, wins!





Purchase Part 3 HERE.



Or save 20% and get the complete bundle HERE.

Terms of Use

© 2018 by Anna Geiger. All rights reserved worldwide.

www.themeasuredmom.com

This free sample was created for you to use at home with your child/students or with mutiple children in your classroom or tutoring setting. Please do not share between classroom teachers, sell, host, reproduce, give away, or store on any other site (including a blog, Facebook groups, Dropbox, Amazon Inspire, etc.) Thank you!



The unauthorized reproduction or distribution of a copyrighted work is illegal. Criminal copyright infringement, including infringement without monetary gain, is investigated by the FBI and is punishable by fines and federal imprisonment.

Clip Art & Font Credit

















